Installation Repairs

BTX Fiber Project (Citywide Fiber Project)

Utility Damages and Project Coordination


Water & Wastewater Utility Damages

D.O.I	Contractor	Location	Line Size	Type of Damage	Customer Affected	Interruption of Servce	Estimated Cost
03/28/23	G&T Utilitis	1644 Central Blvd.	6 inch PVC	PVC Fireline	1	8 Hours	\$10,731.74
04/03/23	G&A Utilities	805 West Price Road	2 inch PVC	Water Service Line	1	4 Hours	\$127.87
04/04/23	R&R Pipeline	Corner of Wildrose/Coria	3/4 inch	Water Service Line	0	0	\$7,347.69
04/20/23	RGV Telecommunications	1165 Barnard Road	2 inch PVC	Water Service Line	100	5 Hours	\$6,583.89
04/24/23	G&A Utilities	Old Alice Road and Los Ebanos Road	12 inch PVC	Water Main Line	30	2 Hours	\$14,028.77
05/03/23	AQP Construction	East Jackson Street and Palm Blvd.	8 inch AC	Water Main Line	50	6 Hours	\$6,758.82
05/04/23	G&A Utilities	West Saint Charles and West 8th Street	12 inch PVC	Water Main Line	30	7 Hours	\$46,184.99
05/19/23	RGV Boring Services	East 7th Street and East Ringgold Street	6 inch PVC	PVC Fireline	1	12 Hours	\$10,921.48
05/31/23	G&A Utilities	Morrison Road and Larkspur Drive	24 inch PVC	Sewer Force Main Line	0	4 Day Road Closure	\$66,469.69
06/06/23	Brownsville Underground Drilling	500 Ringgold Street	8 inch PVC	Water Main Line	2	9 Hours	\$8,350.70
06/09/23	AC Contracting	East Jefferson Street	6 inch PVC	Water Main Line	0	0	\$5,921.27
06/12/23	RGV Telecommunications	East 8th. and Saint Charles Street	30 inch CSC	Water Main Line	0	0	\$29,075.59
06/22/23	G&A Utilities	1919 Palm Blvd.	3/4 inch	Water Service Line	1	3 Hours	\$2,596.00
06/27/23	R&R Pipeline	3003 Southmost Road	12 inch AC	Water Main Line	20	19 Hours	\$26,851.98
06/29/23	R&R Pipeline	1704 N. Indiana Ave.	6 inch PVC	Sewer Force Main Line	0	0	\$7,418.61
07/05/23	R&R Pipeline	1802 N. Indiana Ave.	6 inch PVC	Sewer Force Main Line	0	0	\$7,948.84
07/06/23	R&R Pipeline	1706 N. Indiana Ave.	6 inch PVC	Sewer Force Main Line	0	0	Pending

TOTAL: \$257,317.93

1919 Palm Blvd.






Date of incident	06/22/23
Service request#	733080
Work order#	217342
Contractor	G&A Utilities
Type of damage	Water Service Line
Line size	¾ inch
Customers affected	1
Interruption of service	3 hours
Approx. water loss	12,688
Estimate repair cost	\$2,596.00

Water Cost	0
Asphalt	0
Concrete	0

3003 Southmost Blvd.






Date of incident	06/27/23
Service request#	734396
Work order#	217613
Contractor	R&R Pipeline
Type of damage	Water Main Line
Line size	12 inch AC
Customers affected	20
Interruption of service	19 Hours
Approx. water loss	2,000,000
Estimate repair cost	\$26,851.98

Water Cost	\$4,280.00
Asphalt	\$700.20
Concrete	\$1,697.76

1704 N. Indiana Ave.





Date of incident	06/29/23
Service request#	734870
Work order#	217929
Contractor	R&R Pipeline
Type of damage	Sewer Force Main Line
Line size	6 inch PVC
Customers affected	0
Interruption of service	0
Approx. water loss	0
Estimate repair cost	\$7,418.61

Water Cost	0
Asphalt	0
Concrete	0

1802 N. Indiana Ave.





Date of incident	07/05/23
Service request#	735538
Work order#	218151
Contractor	R&R Pipeline
Type of damage	Sewer Force Main Line
Line size	6 inch PVC
Customers affected	0
Interruption of service	0
Approx. water loss	0
Estimate repair cost	\$7,948.84

Water Cost	0
Asphalt	0
Concrete	0

1706 N. Indiana Ave.





Date of incident	07/06/23
Service request#	735538
Work order#	Pending
Contractor	R&R Pipeline
Type of damage	Sewer Force Main Line
Line size	6 inch PVC
Customers affected	0
Interruption of service	0
Approx. water loss	0
Estimate repair cost	Pending

Water Cost	0
Asphalt	0
Concrete	0